



91276

Mana Tohu Mātauranga o Aotearoa New Zealand Qualifications Authority

# Level 2 Music 2023

## 91276 Demonstrate knowledge of conventions in a range of music scores

Credits: Four

Achievement	Achievement with Merit	Achievement with Excellence
Demonstrate knowledge of conventions in a range of music scores.	Demonstrate in-depth knowledge of conventions in a range of music scores.	Demonstrate comprehensive knowledge of conventions in a range of music scores.

Check that the National Student Number (NSN) on your admission slip is the same as the number at the top of this page.

#### You should attempt ALL the questions in this booklet.

If you need more room for any answer, use the extra space provided at the back of this booklet.


Check that this booklet has pages 2–12 in the correct order and that none of these pages is blank.

Do not write in any cross-hatched area (<sup>or Wate in i</sup>). This area will be cut off when the booklet is marked.

#### YOU MUST HAND THIS BOOKLET TO THE SUPERVISOR AT THE END OF THE EXAMINATION.

#### **QUESTION ONE: Brass quintet**


Refer to the extracts from *Movie Themes for Brass Quintet* arranged by Reese Blaskowski to answer this question.



(a) (i) Add appropriate key signatures to each stave in this extract to indicate that the piece is in F major.
Note that this score contains transposing instruments, so not all key signatures will be at concert pitch.

- (ii) On the score, add an appropriate time signature in bar 25.
- (iii) Using musical evidence from the score, explain how the metre of the music is unusual.

(b) Describe the intervals bracketed and labelled (1)–(6) in Extract Two. State both the quality and quantity of each interval (e.g. "major 3rd").




(c) The extract is written for trumpet in B-flat. Transpose the score below into concert pitch (how it would sound in performance).



## EXTRACT THREE

### "Movie Themes for Brass Quintet: 20th Century Fox Theme", bars 4-9



(d) Discuss how texture and rhythmic motifs are used in Extract Three.

## EXTRACT FOUR

"Movie Themes for Brass Quintet: Star Wars (Main Title)", bars 169-175




(e) (i) Focusing on the melody and accompaniment, describe a similarity AND a difference between each system in Extract Four (bars 169–172 and bars 173–175).

(ii) Discuss the effect that your chosen similarity and difference has on the music.

## **QUESTION TWO: Unaccompanied choir**

Refer to the extract of "Pokarekare Ana" arranged by Te Puoho Katene to answer this question.

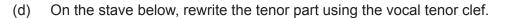



- (a) Analyse the harmony of the extract by adding chord indications in the boxes above the vocal line using jazz/rock notation.
- (b) Identify the key of the extract. Provide at least TWO pieces of evidence from the score to support your answer.

Key:	
Evidence:	

The extract makes passing reference to a number of keys and makes use of chromaticism.

(c) Describe TWO examples of a passing modulation or chromatic movement in the extract. Support your answer with evidence from the score. You may annotate the score to support your response.





#### **QUESTION THREE:** Jazz combo

Refer to Extract Six from an arrangement of "St. Thomas" by Sonny Rollins to answer this question.

- (a) On the stave provided (page 9) transcribe the main theme so it can be played on the following instruments. Include performance markings and a key signature.
  - (i) a trumpet in B-flat.
  - (ii) an alto saxophone in E-flat.
- (b) On the stave provided (page 9) transcribe the main theme so it can be played on guitar using tablature. Include rhythmic stems and performance markings.
- (c) Using the chords provided above the piano part, complete the right-hand stave. The first chord has been provided for you.
- (d) (i) Circle a short motif in the main theme below. Use this motif to create a four-bar example featuring one of the following compositional devices.

Select (✔) ONE:

Ostinato	n Augmentation
Main theme Four-bar example	$\frac{24}{mf}$

(ii) Give a definition of the compositional device you selected and explain how you used it.



		NOT WRITE
	10	OT WRITE IN TH TEIN THIS PREJ
		HIS AREA DO N A DO NOT WRI DO NOT WRITE
	Extra space if required.	OT WRITE IN TH
	Write the question number(s) if applicable.	IS AREA DO'NU DO'NOT WRITE DO NOT WRITE
QUESTION NUMBER		30 NOT WRITE I
		VRITE IN THIS AF
		NOT WRITE IN THE AREA DI VATI WRITE IN THE AREA DI VATIE IN THE AREA DI VATIE IN THE AREA DI VATIE VATIE AND VATIE VATIE IN THE AREA DI VATIE VATIE AREA DI VATIE DI
		NOT WRITE IN T WRITE IN THIS N
		NTHIS AREA D
		NTHISK REA DO NOT V DO NOT WRITE OT WRITE IN TH
		MRITEIN THISA EIN THISAREA ISAREA DONC
		EA DO.NOT WA
		IN THIS AREA WRITE IN THIS A E IN THIS AREA
		IS AREA DO NO
		EIN THIS AREA DO
		REA DO NOT W
		SAREA DONG
		THIS AREA DO
		REA DO NOT W A DO NOT WR WRITE IN THIS A
		DO NOT WRITE NOT WRITE IN T
		WRITE IN THIS
		IE IN THIS AREA DD N HIS AREA DD N WRITE IN THIS IN THIS AREA WRITE IN THIS FE IN THIS AREA TO THIS AREA
		IN THIS AREA D
		HISAREA DON SAREA DONO NOTWRITEINT
		DO'NGT WRITE IN T
		TE IN THIS AREA
		WRITE IN THIS
		WRITE IN THIS
		HIG AREA DO NO
		NOT WRITE WIT WATE WITH SI TE IN THE SI AREA TO NOT WATE IN THE SI WATE IN THE SI WATE IN THE SI WATE IN THE SI AREA TO NO SATER ON SATER SATER ON SATER ON SATER ON SATER SATER ON SATER ON SATER ON SATER SATER ON SATER ON SATER ON SATER ON SATER ON SATER SATER ON SATER ON SATER ON SATER ON SATER ON SATER ON SATER SATER ON SATER
		NOT WRITE IN T
		TE IN THIS AREA HIS AREA DO N
		TE IN THE IN THE WRITE N THE TE IN THESPECT INS AREA DON WRITE N THE N THIS AREA IN THIS AREA IN THIS AREA IN THIS AREA THE THE IN THE
		TE IN THIS ARE
		HIS AREA QO'N HIS AREA QO'N IS AREA DO'NG NO'T WRITE N NO'T WRITE N WRITE IN THIS
		N THIS AREA" DO AREA DO NOT
		VI CUMUTHIS MAY HIŞ AREA "DON RITE IN THISAREA" D N THISAREA" D AREA DONOT REA DONOT W
		N THISAREA D ARPA DO NOT
		REA DO NOT W WRITE IN THIS
		WRITE IN THIS
		TEIN THIS
	Music 91276, 2023	TEIN THIS AREA TEIN THIS AREA TWRITEINTHIS IN THIS AREA TWRITE
		IN THIS AREA L

THIS AREA DO	
AREA DO NOT V DO NOT WRITE I	
DO NOT WRITE I	
T WRITE	
T WRITE IN THIS I	
E-IN THIS AREA	
AREA	
AREA DO NOT V DO NOT WRITE I	
VVRITE IN THUCK	
THIS AREA DO	
REA DON	
THIS A DO NOT	
S DONOT WRIS	
NOTWAIT	
THISAREA DO THISAREA DO SAREA DONOT SAREA DONOT A DONOT WRITE IN TH	
WRITE INT THE	
SAREA DONOT	
A DONOT WRIT	
SAREA DONOT EA DONOT WRIT NOT WRITE IN T	
A A A A A A A	
RITE IN THIS AREA	
THIS AREA DO N	
AREA DONO	
EA DO NOT WRY	
ONOT WRITE IN	
WRITE IN THIS AF	
E IN THIS AREA	
0'NOT W/3/7-2 . *	
EA DONOT WRI	
O NOT WRITTE	
* * * * * * * * *	
WRITEINTHISM	
AREA LIO NON	
A DO NOT WRI	
DO NOT WRITE IN	
OT WRITE !!	
JENNING NREA	
DO NOT WRITE IN	
WD	
WRITE IN THIS AF	
DO NOT WRITE IN	
ICH WRPTEINITH	
WE IN THIS AREA	
E IN THIS AREA	
A DO NOT WRI	
A DO NOT WR	
V THIS AREA DO	
IS AREA . DO NOT	
REA DO NOT WA	
DONOT WRITE IN	
IS AREFORMOT WR REA DONOT WR DONOT WRITEIN T WRITE IN THIS	
TWRITE IN THIS	
TWRITE IN THIS	
T WRITE IN THIS	
WRITE IN THIS REA DONOT WR NOT WRITE IN T REA DONOT WR	
TWRITE IN THIS	
TWRITE IN THIS	
TWRITE IN THIS I REA DONOT WA REA DONOT WA REA DONOT WA DONOT WAITE II TWRITE IN THIS I WAITE	
TWRITEIN THISI AEA DONOTWA NOTWRITEIN REA DONOTWA DONOTWRITEIN TWRITEIN THIG WRITEIN THIG WRITEIN THIS A	
T WRITE IN THIS I REA DONOT WA NDT WRITE IN T DO NOT WRITE IN TWRITE IN THIS WRITE IN THIS I GAREA DO NOT	
T WRITE IN THIS AEA DONOT WA INDT.WRITE IN THIS AEA DONOT WRITE IN DONOT WRITE IN THIS WRITE IN THIS WRITE IN THIS IS AREA DO I THIS AREA DO O	
T WRITE IN THIS AEA DONOT WA INDT.WRITE IN THIS AEA DONOT WRITE IN DONOT WRITE IN THIS WRITE IN THIS WRITE IN THIS IS AREA DO I THIS AREA DO O	
T WRIE N THIS ALL DONOT WR NDT WRITE IN THIS WRITE IN THIS WRITE IN THIS WRITE IN THIS WRITE IN THIS WRITE IN THIS KAREA DO NOT WR SAREA DO NOT WR	
T WRIEN THIS	
T WRITE IN THIS ALL DONOT WE ALL DONOT WE ALL DONOT WRITE IN THIS ALL WRITE IN THIS IN WRITE IN THIS WRITE IN THIS ALL DONOT WRITE DONOT WRITE DONOT WRITE IN THIS AREA DONOT WRITE IN THIS DONOT WRITE IN THIS	
T WRITE IN THIS ALL DONOT WRITE IN THE TWRITE IN THE WRITE IN THIS WRITE IN THIS WRITE IN THIS WRITE IN THIS WRITE IN THIS WRITE IN THIS WRITE IN THIS ALL DO NOT WRITE IN THIS ALL DO NOT WRITE IN	
T WRITE IN THIS ALL DONOT WA LEAT DONOT WA DONOT WRITE IN THIS AND AND AND AND INTERNITIAS AND INTERNITIAS AND INTERNITIAS AND INTERNITIAS AND INTERNITIAS INTERNITIAS INTERNITIAS INTERNITIAS INTERNITIAS INTERNITIAS INTERNITIAS INTERNITIAS INTERNITIAS INTERNITIAS INTERNITIAS INTERNITIAS INTERNITIAS	
T WRITE IN THIS ALL DONOT WA ALL DONOT WATE IN THIS ALL DONOT WATE WRITE IN THIS IS ALL DONOT WATE WRITE IN THIS IS ALL DONOT WATE IN THIS ALL DONOT WA DONOT WRITE IN T WRITE IN THIS IS ALL DONOT WA DONOT WRITE IN T WRITE IN THIS IS ALL DONOT WA WO WRITE IN T WRITE IN THIS IS ALL DONOT WA WO WRITE IN THIS IS ALL DONOT WA DONOT WRITE IN TO WRITE IN THIS IS ALL DONOT WATE IN THIS ALL DONOT WATE IN THIS ALL DONOT WATE IN THIS IS ALL DONOT WATE IN THIS ALL DONOT WATE IN THIS IS ALL DONOT WATE IN THIS ALL DONOT WATE IN THIS IS ALL DONOT WATE IN THIS ALL DONOT WATE IN THIS IS ALL DONOT WATE IN THIS ALL DONOT WATE I	
T WRITE IN THIS ALL DONOT WA ALL DONOT WATE IN THIS ALL DONOT WATE WRITE IN THIS IS ALL DONOT WATE WRITE IN THIS IS ALL DONOT WATE IN THIS ALL DONOT WA DONOT WRITE IN T WRITE IN THIS IS ALL DONOT WA DONOT WRITE IN T WRITE IN THIS IS ALL DONOT WA WO WRITE IN T WRITE IN THIS IS ALL DONOT WA WO WRITE IN THIS IS ALL DONOT WA DONOT WRITE IN TO WRITE IN THIS IS ALL DONOT WATE IN THIS ALL DONOT WATE IN THIS ALL DONOT WATE IN THIS IS ALL DONOT WATE IN THIS ALL DONOT WATE IN THIS IS ALL DONOT WATE IN THIS ALL DONOT WATE IN THIS IS ALL DONOT WATE IN THIS ALL DONOT WATE IN THIS IS ALL DONOT WATE IN THIS ALL DONOT WATE I	
T WRITE IN THIS ALL DONOT WA ALL DONOT WA DONOT WATE IN THE	
T WRITE IN THIS ALL DONOT WATE IN THE DUTY WATE IN THE SALE ON ON THE WRITE IN THIS IS ALL DONOT WATE IN WRITE IN THIS IS AREA. DO NOT WRITE IN THIS IS AREA. DO NOT WA BONOT WRITE IN T WRITE IN THIS IS ON OT WATE IN TWITE IN THIS IN THIS IS ALL DONOT WATE IN TWITE IN THIS IN THIS IS ALL DONOT WATE IN THIS IS ALL DONOT WATE IN TH	
T WRITE IN THIS ALL DONOT WATE IN THE DUTY WATE IN THE SALE ON ON THE WRITE IN THIS IS ALL DONOT WATE IN WRITE IN THIS IS AREA. DO NOT WRITE IN THIS IS AREA. DO NOT WA BONOT WRITE IN T WRITE IN THIS IS ON OT WATE IN TWITE IN THIS IN THIS IS ALL DONOT WATE IN TWITE IN THIS IN THIS IS ALL DONOT WATE IN THIS IS ALL DONOT WATE IN TH	
T WRITE IN THIS ACA DONOT WA ACA DONOT WA THE NT THIS WRITE IN THIS WRITE IN THIS WRITE IN THIS WRITE IN THIS WRITE IN THIS AREA DO NOT WR THIS AREA DO NOT WRITE IN THIS AREA DO NOT WRITE IN THIS AREA DO NOT WRITE IN THIS AREA DO NOT WRITE IN TWIRTE IN THIS WRITE IN THIS WRITE IN THIS ADDITION	
T WRITE IN THIS ALL DONOT WA ALL DONOT WA AL	
T WRITE IN THIS AFA PONOT WA AFA PONOT WA AFA PONOT WA AFA PONOT WA INDTWATE IN THIS INT WATE IN THIS INTHIS AFA AFA DO NOT WA INTHIS AFA DO NOT INTHIS AFA DO NOT INTHIS AFA DO NOT	
T WRITE IN THIS AFA PONOT WA AFA PONOT WA AFA PONOT WA AFA PONOT WA INDTWATE IN THIS INT WATE IN THIS INTHIS AFEA DO NOT INTHIS AFEA DO NOT WA INTHIS IN THIS AFEA DO NOT INTHIS AFEA DO NOT	
T WRITE IN THIS ACA DONOT WA ACA DONOT WA INDTWATE IN THIS WRITE IN THIS WRITE IN THIS WRITE IN THIS WRITE IN THIS WRITE IN THIS AREA DO NOT WA EAA DO NOT WA	
T WRITE IN THIS ACA DONOT WA ACA DONOT WA INDTWATE IN THIS WRITE IN THIS WRITE IN THIS WRITE IN THIS WRITE IN THIS WRITE IN THIS AREA DO NOT WA EAA DO NOT WA	
T WRITE IN THIS ALL DONOT WATE IN DIVISION OF WATE IN DIVISION OF WATE IN DIVISION OF WATE WRITE IN THIS IS AREA DO NOT WATE IN THIS IS AREA DO NOT WA DO NOT WRITE IN THIS AREA DO NOT WRITE IN THIS ALL DO NOT WATE IN THIS AREA DO NOT WATE IN THIS AREA DO NOT WATE IN THIS AREA DO NOT WATE IN THIS AREA DO NOT WRITE IN THIS AREA DO NOT	
T WRITE IN THIS ALL DONOT WATE IN DIVISION OF WATE IN DIVISION OF WATE IN DIVISION OF WATE WRITE IN THIS IS AREA DO NOT WATE IN THIS IS AREA DO NOT WA DO NOT WRITE IN THIS AREA DO NOT WRITE IN THIS ALL DO NOT WATE IN THIS AREA DO NOT WATE IN THIS AREA DO NOT WATE IN THIS AREA DO NOT WATE IN THIS AREA DO NOT WRITE IN THIS AREA DO NOT	
T WRITE IN THIS ALL DONOT WATE IN DIVISION OF WATE IN DIVISION OF WATE IN DIVISION OF WATE WRITE IN THIS IS AREA DO NOT WATE IN THIS IS AREA DO NOT WA DO NOT WRITE IN THIS AREA DO NOT WRITE IN THIS ALL DO NOT WATE IN THIS AREA DO NOT WATE IN THIS AREA DO NOT WATE IN THIS AREA DO NOT WATE IN THIS AREA DO NOT WRITE IN THIS AREA DO NOT	
T WRITE IN THIS ALL DONOT WATE IN DIVISION OF WATE IN DIVISION OF WATE IN DIVISION OF WATE WRITE IN THIS IS AREA DO NOT WATE IN THIS IS AREA DO NOT WA DO NOT WRITE IN THIS AREA DO NOT WRITE IN THIS ALL DO NOT WATE IN THIS AREA DO NOT WATE IN THIS AREA DO NOT WATE IN THIS AREA DO NOT WATE IN THIS AREA DO NOT WRITE IN THIS AREA DO NOT	
T WRITE IN THIS ALL DONOT WATE IN DIVISION OF WATE IN DIVISION OF WATE IN DIVISION OF WATE WRITE IN THIS IS AREA DO NOT WATE IN THIS IS AREA DO NOT WA DO NOT WRITE IN THIS AREA DO NOT WRITE IN THIS ALL DO NOT WATE IN THIS AREA DO NOT WATE IN THIS AREA DO NOT WATE IN THIS AREA DO NOT WATE IN THIS AREA DO NOT WRITE IN THIS AREA DO NOT	
T WRITE IN THIS ALL DONOT WATE IN DIVISION OF WATE IN DIVISION OF WATE IN DIVISION OF WATE WRITE IN THIS IS AREA DO NOT WATE IN THIS IS AREA DO NOT WA DO NOT WRITE IN THIS AREA DO NOT WRITE IN THIS ALL DO NOT WATE IN THIS AREA DO NOT WATE IN THIS AREA DO NOT WATE IN THIS AREA DO NOT WATE IN THIS AREA DO NOT WRITE IN THIS AREA DO NOT	
T WRITE IN THIS ALL DONOT WATE IN DIVISION OF WATE IN DIVISION OF WATE IN DIVISION OF WATE WRITE IN THIS IS AREA DO NOT WATE IN THIS IS AREA DO NOT WA DO NOT WRITE IN THIS AREA DO NOT WRITE IN THIS ALL DO NOT WATE IN THIS AREA DO NOT WATE IN THIS AREA DO NOT WATE IN THIS AREA DO NOT WATE IN THIS AREA DO NOT WRITE IN THIS AREA DO NOT	
T WATE IN THIS ALL DONOT WATE IN THIS ALL DONOT WATE IN DOT WATE IN THIS WATE IN THIS WATE IN THIS IS ALL DONOT WATE IN WATE IN THIS IS ALL DONOT WATE DO NOT WATE IN THIS ALL DO NOT WATE IN WATE IN THIS WATE IN THIS ALL DO NOT WATE IN THIS ALL DO NOT WATE DO NOT WATE IN THIS ALL DO NOT WATE DO NOT WATE IN THIS ALL DO NOT WATE IN WATE IN THIS WATE IN THIS ALL DO NOT WATE IN THIS ALL DO NOT WATE IN THIS ALL	
I WATE IN THIS ALL DONOT WATE IN IND TWATE IN THIS IND TWATE IN THIS INT WATE IN THIS INT WATE IN THIS INT WATE IN THIS INT	
T WRITE IN THIS ALL DONOT WE ALL DONOT WE ALL DONOT WE ALL DONOT WE ALL DONOT WE INTERNITHIS ALL ALL DONOT WE INTERNITHIS ALL ALL DONOT WE ALL DONOT	
T WRITE IN THIS ALL DONOT WE ALL DONOT WE ALL DONOT WE ALL DONOT WE ALL DONOT WE INTERNITHIS ALL ALL DONOT WE INTERNITHIS ALL ALL DONOT WE ALL DONOT	
I WATE IN THIS ALL DONOT WATE IN INDIVIDUATION OF A DONOT WATE IN INDIVIDUATION OF A DONOT WATE IN INDIVIDUATION OF A INDIVIDUATION OF A INDIVIDUATIONAL O INDIVIDUATIONAL O INDIVIDUATI	
I WATE IN THIS ALL DONOT WATE IN INDIVIDUATION OF A DONOT WATE IN INDIVIDUATION OF A DONOT WATE IN INDIVIDUATION OF A INDIVIDUATION OF A INDIVIDUATIONAL O INDIVIDUATIONAL O INDIVIDUATI	
I WATE IN THIS ALL DONOT WATE IN INDIVIDUATION OF A DONOT WATE IN INDIVIDUATION OF A DONOT WATE IN INDIVIDUATION OF A INDIVIDUATION OF A INDIVIDUATIONAL O INDIVIDUATIONAL O INDIVIDUATI	
T WATE IN THIS ALL DONOT WATE IN THIS WATE IN THIS WATE I	
T WATE IN THIS ALL DONOT WATE IN THIS WATE IN THIS WATE I	
T WATE IN THIS ALL ON OT THE INTHIS ALL ON OT WATE IN THIS ALL ON OT	
T WATE IN THIS ALL ON OT THE INTHIS ALL ON OT WATE IN THIS ALL ON OT	
T WATE IN THIS ALL ON ON THE IN THIS ALL ON ON TWATE IN THIS ALL ON THE ALL ON ON TWATE IN THIS ALL ON	
T WATE IN THIS ALL ON ON THE IN THIS ALL ON ON TWATE IN THIS ALL ON TWATE IN THIS ALL ON TWATE IN THIS	
T WATE IN THIS ALL ON THIS IN	
T WATE IN THIS ALL DONOT WATE IN THIS ALL DONOT WATE INTHIS ALL DONOT WATE INTH	
T WATE IN THIS A ALL DO NOT WATE IN THIS ALL DO NOT WATE IN THIS IN THIS ALL DO NOT WATE IN	
T WATE IN THIS ALL ON THIS IN	

QUESTION NUMBER

## Extra space if required. Write the question number(s) if applicable.

#### Acknowledgements

Material from the following sources has been adapted for use in this assessment:

#### **Question One**

Blaskowski, R. (arr.). Movie Themes for Brass Quintet. (2022). https://musescore.com/user/38919336/scores/785174

#### **Question Two**

Katene, Te Puoho (arr.), Pokarekare Ana, (SOUNZ centre for New Zealand Music Toi te Arapūoru).

#### **Question Three**

Rollins, S. (arr. Taylor, M.), St. Thomas. (Hal Leonard Jazz Combo Library, 2018).